

# imc FAMOS 7.4

What is new

#### Doc. date created: 2018-11-27





è una divisione di Instrumentation Devices Srl tel.+39 031 525 391 info@imc-italy.com - www.imc-italy.com



Instrumentation Devices Srl Via Acquanera 29 - 22100 COMO (Italy) tel.+39 031 525 391 info@instrumentation.it - www.instrumentation.it

## Foreword

Thank you for deciding to purchase our product. We wish you total success in accomplishing your measurement assignments with the help of your hardware and software. If you have any open questions about our products, please contact our Hotline (<u>hotline@imc-tm.de</u>).

## **Disclaimer of liability**

The contents of this documentation have been carefully checked for consistency with the hardware and software systems described. Nevertheless, it is impossible to completely rule out inconsistencies, so that we decline to offer any guarantee of total conformity.

We gratefully accept any suggestions for improvements, please contact our Hotline (hotline@imc-tm.de).

We reserve the right to make technical modifications of the systems.

## Copyright

#### © 2018 imc Test & Measurement GmbH, Germany

This documentation is the intellectual property of imc Test & Measurement GmbH. imc Test & Measurement GmbH reserves all rights to this documentation. The applicable provisions are stipulated in the "imc Software License Agreement".

The software described in this document may only be used in accordance with the provisions of the "imc Software License Agreement".

#### imc Software and Microsoft® Windows

imc software runs on the Microsoft® Windows operating system.

#### **GPL Sources**

Some components of our hardware use software, that is licensed under GNU General Public License (GPL). If you would like a copy of the GPL source code contained in this product please contact our Hotline.

imc FAMOS Update Info	
1 imc FAMOS Update-Info (Version 7.4)	
1.1 Sequence-Editor	
1.2 Panel	
1.3 User-defined dialogs	5
1.4 Projekte	6
1.5 File-Browser	6
1.6 Data-Format	
1.7 Curve window	
1.8 Functions	
1.9 Miscellaneous	

# imc FAMOS Update Info

This chapter lists all new features and changes implemented with this version.

A **complete history of the update information** of all versions can be found in the **CHM help** under "*C*: \*Program Files*\*imc*\*imc*\*imc*\*imc* FAMOS Version\*Hlp*\*de*\*imc\_FAMOS\_WhatsNew.chm*". This is also part of the help, which you can open with F1 in imc FAMOS.

# 1 imc FAMOS Update-Info (Version 7.4)

## **1.1 Sequence-Editor**

The Sequence-Editor has been completely revised.

```
🗧 Input 🛛 👫 Start
                         P=₩ Start[Code]
C Browser
🗋 💋 🗕 🔚
           {), 👆 🛅 🛅
                            E] E: E* (*);
                                           1
                        E!
   ; Calculation of heartbeat frequency
   ; distance of pulses
   Formed = filtlp ( ecg1, 0, 0, 1, 100 )
   xPositions = xmax ( Formed, 0.002 )
   Pulsfrequency = 60 / diff ( xPositions )
   yunit Pulsfrequency 1/min
   xunit Pulsfrequency s
   ; smooth
   Pulsfrequency = smo ( Pulsfrequency, 30 )
```

The following improvements, among others, have been implemented:

- Code folding of code-blocks: The system recognizes the blocks by keywords for program flow control (e.g. WHILE, FOR, IF, END).Furthermore, any lines of comment beginning with ";< " or ";> " are recognized as the beginning, or respectively ending of possible code folding.
- Improved saving options for syntax coloring (bold, cursive, underlines). The style of the program flow control keywords can be set separately.
- Improved Search function: Searches for regular expressions, marking of all search term locations found in the text, list of most recent patters for search/replacement
- Moving of breakpoints and bookmarks by means of mouse
- Rectangle zone selection of Editor content.
- Copying in HTML-format for any desired regions (previously, only whole lines)
- The use of keyboard shortcuts has been completely revised.

## 1.2 Panel

#### **1.2.1** Password protection

Panels can now be protected by a password. This protects the underlying programming from third parties.

## 1.2.2 Panel-dialog

Panels can now be used as dialogs. This means that they can be run modally, like user-defined dialogs. For this purpose, additional options have been implemented in the Panel-settings.

Panel Properties ×
Runtime behaviour
Behaviour
Default
O Start as Floating Window
○ Use as Dialog Window
Position and Appearance
Position: Centered $\lor$
Preferred screen:
Hide Toolbar
Hide Page Headers
Hide Status Bar
Adjust page size automatically
None
○ Adjust Dialog pages to window size
○ Adjust Dialog pages to window size (keep ascpect ratio)
Cancel OK

## 1.3 User-defined dialogs

• New element: Radiogroup

An associated group of radio buttons, which select mutually exclusive alternative options.

• Support of the Tab-key for alternating the focus among the elements

## 1.4 Projekte

## 1.4.1 Project-Explorer

The Project-Explorer has been expanded with the column Date of last changes (2).

ders:		Projects:				
🖨 🖳 imc	^	Name (1)	🔺 Last change ( 2		Load Project	
🖶 📙 Cov		🔍 <new project=""></new>			Run Project	
🖶 📜 Dat		🙀 FA70 BindeDaten	19.04.2018 14:17		,	
🖶 📜 Drb		🙀 FA70 Crash Test	19.04.2018 14:16			
🕀 📙 Ods		🙀 FA70 DatenBrowser - Zug hält an	19.04.2018 14:17		New Project	
🖨 📙 Projects		🙀 FA70 Dialog-Beispiele	19.04.2018 14:17			
🖶 🙀 FA70 BindeDaten		🗟 FA70 EKG Rennpferd	19.04.2018 14:17		Pack	
🖶 🙀 FA70 Crash Test		🙀 FA70 Fräskopf	19.04.2018 14:17		Pack	
🖶 🙀 FA70 DatenBrowser - Zug hält an		🗟 FA70 Gabelstapler Arbeitsplatzlärm	19.04.2018 14:17		Delete	
🗄 🙀 FA70 Dialog-Beispiele		🙀 FA70 Heißer Kühler	19.04.2018 14:17			
🗄 🙀 FA70 EKG Rennpferd		🙀 FA70 Marker	19.04.2018 14:16		Rename	
🗄 🙀 FA70 Fräskopf		🙀 FA70 OTR 01 Example d	19.09.2018 14:39			
🖶 🙀 FA70 Gabelstapler Arbeitsplatzlär	m	🙀 FA70 OTR 02 Tutorial d	19.04.2018 14:17			
🗄 🙀 FA70 Heißer Kühler		🗟 Fa70 OTR 03 Interactive d	19.04.2018 14:17			
🗄 🙀 FA70 Marker		🙀 FA70 Rennen 24h	19.04.2018 14:17			
🗄 🙀 FA70 OTR 01 Example d		🗟 FA70 Schaltkräfte am Getriebe	19.04.2018 14:17			
🖶 🙀 FA70 OTR 02 Tutorial d		🙀 FA70 Spectral analysis d	19.04.2018 14:17			
🖶 🙀 Fa70 OTR 03 Interactive d		🗟 FA70 Spektrum 3D	19.04.2018 14:17			
🗄 🙀 FA70 Rennen 24h		🗟 FA70 Verbrennungsmotor Kennfeld	19.04.2018 14:17			
🖶 🙀 FA70 Schaltkräfte am Getriebe		🙀 FA72 CLS 01 d	19.09.2018 14:39			
🖶 🙀 FA70 Spectral analysis d						
🖶 🙀 FA70 Spektrum 3D					Cancel	
🖶 🙀 FA70 Verbrennungsmotor Kennfe					Current	_
C:\imc\Projects	$\sim$	<		>		

#### 1.4.2 Project properties and configurations

It is now possible to specify various configurations as additional features of the project:

- 1. ASCII/EXCEL-import-configurations (\*.ascimp) created with the ASCII/EXCEL-Import Assistant
- 2. ASCII/EXCEL-export templates (\*.aet)
- 3. File Assistant import filters (\*.fas)
- 4. DLL-declaration files for the external DLL-interface (\*.def)
- 5. Definitions for data sources
- 6. Definitions for derivative import filters

These are saved along with the project and no longer require extra transferal when a project is transferred.

#### **1.5 File-Browser**

The new option "*Simplified display for folder tree diagram*" **accelerates** the construction of the folder hierarchy structure.

This option is found under "Options"/"Browser"/"Data sources".

In particular when there are network drives and folder structures with many subfolders, this makes the process of setting up the tree diagram much faster.

#### **1.6 Data-Format**

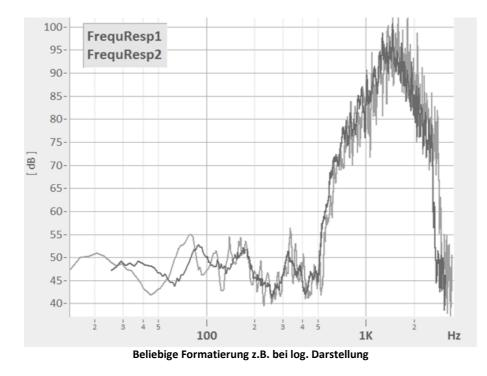
The new imc3 data format has been implemented.

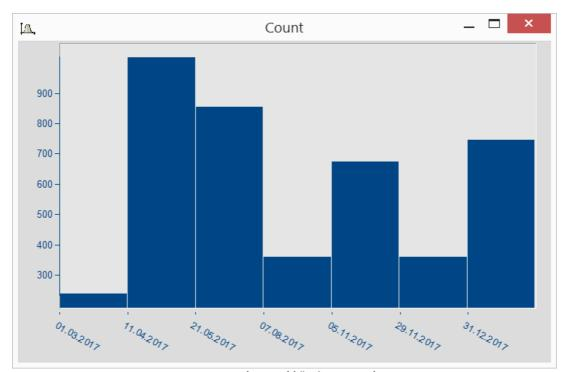
• Faster display of large files in particular when using 64-bit

## 1.7 Curve window

#### **User Ticks**







Datumsangaben unabhängig von x-DeltaThe axissettings have been supplemented with the tab "User Ticks". This allows extra ticks with labels to beinserted. The font size, -style, -color, and text angle and position can be freely specified.

In this context, the Axis Arrangement page has been supplemented with the parameter "Axis width". Additionally, the units can be hidden.

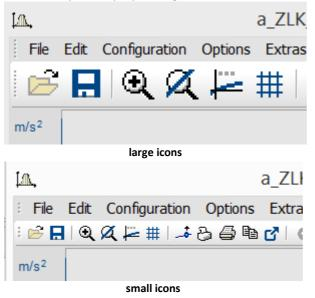
#### Legend

The font size for the legend is now adjustable.

#### Toolbars

The size of the icons in the toolbars can be adjusted under *Extras\Menu and Toolbar\Adapt* on the page *Options -> Large Icons*.

For the purpose of clearer display at high resolutions e.g. on 4K monitors, the icons can now additionally be displayed larger.



#### Accelerated display

The display of very large data volumes has been accelerated.

#### **1.8 Functions**

#### **New functions**

- Panel:
  - PnShowPage(): Controls visibility and operability of a Panel page
  - PnRemovePage(): Deletion of a Panel page.
- CutDt(): Function for making excerpts from data sets. The parameters are the starting point in time and the length of the excerpted region. The length may even extend beyond the end of the data set.
- GrExpand(): Expands a data group
- Expanding of groups via menu command: It is also possible to expand groups having a measurement-based association (expanded channels are associated with the same measurement)
- RenameMeasurement(): A measurement's name can now be altered.
- New and enhanced Excel-functions
  - XIWbOpen() wit additional parameters (password)
  - *XlWbGetCount()*: Gets the count of currently open workbooks.
  - XIWbGetName(): Gets the name of an open workbook.
  - XIWbExist(): Checks whether a workbook of the specified name is currently open.
  - XlSheetGetCount(): Gets the count of sheets in the active workbook.
  - *XlSheetGetTitle()*: Gets the title of a sheet in the active workbook.
  - XlSheetExist(): Checks whether the active workbook contains a sheet having the specified title.
  - XlSheetInsertCopy(): Inserts the copy of a sheet into the active workbook.
  - *XlSheetMove*(): Changes the position of a sheet in the active workbook or moves a sheet from another workbook to the active workbook.
  - *XlSheetRename()*: Renames a sheet in the active workbook.

- XlSelectRange(): Selects a cell or a cell region.
- XIGetSelectedRange(): Excel: Gets region selected.
- *XlPaste*(): Inserts the content of the Clipboard into the active sheet.
- XIFind(): Searches for text in the current sheet.
- *XlSheetSetOption()*: Sets display and print options for the current sheet.
- New and enhanced Spectral Kit-functions
  - *SDOF\_Response():* The SDOF (single degree of freedom system) is agitated according to the acceleration plot provided. The Response is determined.
  - Sharpness(): The sharpness [acum] is determined from the specific loudness [sone/Bark].
  - ShockResponseSpectrum(): Supplemented with new models, e.g. pseudo velocity (PVSS)
  - LoudnessSpectrum(),LoudnessLevel(): Updated in conformity to ISO 532-1:2017
- New in the Order Analysis package:
  - OtrTimeOrderSpectrum(): The order spectrum is determined from the plots of the vibration and the tacho-signal in over time.
- *SpeakText(*): Voice output of the specified text via the default audio output device.

#### The following functions have been enhanced

- GetSystemInfo("Famos.IsKitAvailable", ...): Queries whether a particular expansion Kit is present.
- SetOption("DLLImport.DefinitionFile", ...): Activation of definitions file for external DLL-functions via sequence
- GetOption("Dir.DefinitionFiles"): Returns the folder containing definitions files.
- FileLoad(): It is now also possible to use import filters which are currently deactivated.
- *Dialog()*: It is now also possible to specify a <u>Panel-file</u> 5 which is run "modally".
- FileOpenDSF(), FileSave(), FileLoad() support the new imc3 format.
- FileOpenFAS() can now also use the "*imc/Text*" and "*imc/Video*" formats when loading.
- The functions library of the Curve-Kit has been supplemented with the following parameters in accordance with the new parameters 7.
  - CwDisplaySet legend.font.size
  - legend.font.style
  - CwAxisSet
  - count.userticks
  - userticks
  - userticks.\*
  - unit.visible
  - width

## **1.9 Miscellaneous**

• **Dialog "Mange import filters" :** New command in the context menu: "Sort" – restores the default sequential order of import filters.

Manage Import Filters		
Name	Comment	^
KBR_bt         Klaus1         NISSAN         NPrime_TXT         TU_DD         VW_TXT         Matlab 5 File Format         ADF Format         Alborn AlMemo         Alborn AlMemo2         Alborn AMR         Anovis Measurement	Check all Check selected Uncheck all Uncheck selected Move to top Move to bottom Sort Alborn data by AlMemo measurement system Alborn data by AMR-measurement system Data AME	
New	Delete Options Up	Down

• **ASCII/EXCEL Import Assistant**: Optionally, the data can now be loaded without opening the Assistant. The automatically found presets will be applied in this context.

3		Load file		
Look in:	鷆 Dat		v 🎯 🦻 📂 [	
Recent places Desktop Libraries This PC	Name XYDAT.XYS Xy_Farben.dat Wurzel.dat WEIGHT.DAT WaveformEdi VOLTAGE.DA WU_OUT.DAT U_IN.DAT Trip_USA.DAT Trip_Cergy_P Trip_Cergy_P	Options ASC With assistant (Defau Without assistant	Cancel	× Jre., Jre,
Network	₩ Test.dat < File name:		14.04.2015 11:56	imc Measure ' > Open
	Files of type:	SCII/Excel Import (*.*)	Y	Cancel Help
				Options

Use of the ASCII/Excel imports with default settings, without the Assistant

- **Command line parameter "/I":** The command line parameter for ignoring Kits has been supplemented with the following abbreviations:
  - "RKT" (R-Kit)
  - "RWY" (Railway-Kit)

- Indexing of variables: Using the indexer [\*], data can now be replaced, without changing the properties Comment, User-defined properties, Filename/source, display-color and display Y-scaling.
- Kits Registration: Kits are now no longer de-selectable; instead all existing and licensed Kits are always loaded.



è una divisione di Instrumentation Devices Srl tel.+39 031 525 391 info@imc-italy.com - www.imc-italy.com



Instrumentation Devices Srl Via Acquanera 29 - 22100 COMO (Italy) tel.+39 031 525 391 info@instrumentation.it - www.instrumentation.it